تم تحميل هذا الملف من موقع المناهج العُمانية



www.alManahj.com/om

\*للحصول على أوراق عمل لجميع الصفوف وجميع المواد اضغط هنا

https://almanahj.com/om

\* للحصول على أوراق عمل لجميع مواد الصف الأول اضغط هنا

https://almanahj.com/om/1

\* للحصول على جميع أوراق الصف الأول في مادة لغة انجليزية ولجميع الفصول, اضغط هنا

https://almanahj.com/om/1english

\* للحصول على أوراق عمل لجميع مواد الصف الأول في مادة لغة انجليزية الخاصة بـ الفصل الثاني اضغط هنا

https://almanahj.com/om/lenglish2

\* لتحميل كتب جميع المواد في جميع الفصول للـ الصف الأول اضغط هنا

https://almanahj.com/om/grade1

للتحدث إلى بوت على تلغرام: اضغط هنا

https://t.me/omcourse\_bot

موقع المناهج العُمانية almanahj.com/ow

#### Topics Include:

- ✓ Identifying Sentence Parts
- ✓ Building Sentences
- √ Sequencing
- ✓ Writing Descriptive Sentences
- ✓ Identifying Story **Parts**

**And Lots More!** 

Name

flags blank.

**■**SCHOLASTIC

# success With

Name

**GRADE** 

SC-520079

Parts of a sentence: Completing the action



Choose the ending that tells what each dog is doing. Remember to



is eating.

is sleeping.

is jumping.

is barking.



1. The white dog

2. The gray dog

3. The spotted dog

4. The striped dog



On another piece of paper, draw another dog and write a sentence about

On another piece of paper, turn this into a see

High-Flying Sentences

Blue and purple

I hung It in my room

The big

Color each flag that tells a complete thought. Leave

We made a flag.

The flag

is big.

#### **■** SCHOLASTIC

GRADE



almanahi.comlom

#### **State Standards Correlations**

To find out how this book helps you meet your state's standards, log on to **www.scholastic.com/ssw** 



Scholastic Inc. grants teachers permission to photocopy the reproducible pages from this book for classroom use. No other part of this publication may be reproduced in whole or in part, or stored in a retrieval system, or transmitted in any form or by any means, electronic, mechanical, photocopying, recording, or otherwise without written permission of the publisher. For information regarding permission, write to Scholastic Inc., 557 Broadway, New York, NY 10012.

Written by Lisa Molengraft Cover design by Ka-Yeon Kim-Li Interior illustrations by Sherry Neidigh Interior design by Quack & Company

> ISBN-13 978-0-545-20079-0 ISBN-10 0-545-20079-2

Copyright © 2002, 2010 Scholastic Inc. All rights reserved. Printed in the U.S.A.

1 2 3 4 5 6 7 8 9 10 40 17 16 15 14 13 12 11 10

#### Introduction

One of the greatest challenges teachers and parents face is helping children develop independent writing skills. Each writing experience is unique and individualized, making it each child's responsibility to plan, expand, and proofread his or her work. However, the high-interest topics and engaging exercises in this book will both stimulate and encourage children as they develop the necessary skills to become independent writers. This book uses these strategies to introduce grade-appropriate skills that can be used in daily writing assignments such as journals, stories, and letters. Like a stepladder, this book will help children reach the next level of independent writing.



#### **Table of Contents**

<b>That's Amazing!</b> (Recognizing capital letters)	4	Pencil It In (Parts of a sentence:
<b>Squeak!</b> (Capitalizing sentence beginnings)	5	Determining the verb)
Counting Sheep (Capitalizing sentence		Topsy-Turvy! (Writing sentences)
beginnings)	6	What Is Going On? (Writing sentences) 27
Sweet Dreams! (Capitalizing sentence		The Caboose (Understanding sentence parts) 28
beginnings)		Chugging Along (Understanding sentence parts) 29
The Night Sky (Recognizing periods)	8	When Was That? (Identifying sentence parts) 30
Twinkle, Twinkle Little Star (Punctuating statements)	9	My Busy Day (Completing a sentence)31
		<b>Silly Sentences</b> (Writing 3-part sentences) <b>32</b>
Hop to It! (Capitalizing/punctuating statements)	10	<b>Sweet Sentences</b> (Writing 3-part sentences) 33
Hop to It Some More! (Capitalizing/		<b>Home Sweet Home</b> (Writing 3-part sentences) <b>34</b>
Hop to It Some More! (Capitalizing/punctuating statements)	11	The Construction Crew (Writing 3-part
<b>Patriotic Sentences</b> (Identifying a sentence)	12	sentences)
High-Flying Sentences (Identifying a sentence)	13	Mystery Boxes (Exploring adjectives) 36
At the Seashore (Sequencing a sentence)	14	Sensational Words (Adding adjectives) 37
In the Rain Forest (Sequencing a story)		<b>Pretty Packages</b> (Brainstorming adjectives) 38
<b>Snakes Alive!</b> (Parts of a sentence: Naming part)		What's Inside? (Completing describing
<b>Slithering Sentences</b> (Parts of a sentence:		sentences)
Naming part)	17	A Walk in the Park (Writing adjectives) 40
<b>Who Is That?</b> (Parts of a sentence: Naming part)	18	<b>Around Town</b> (Writing descriptive sentences) <b>41</b>
Where Is That? (Parts of a sentence:		<b>Keep It in Order</b> (Completing a sequenced story) . <b>42</b>
Naming part)	19	<b>What's Next?</b> (Writing sequenced directions) 43
Family Photos (Writing a sentence)	20	Which Title Fits? (Naming a story) 44
More Family Photos (Writing a sentence)	21	A Terrific Title (Parts of a story:
No Bones About It! (Parts of a sentence:		Writing the title)45
Identifying the action)	22	Story Strips (Parts of a story:
Mighty Good Sentences (Parts of a sentence:		Writing the beginning, middle, and end)46
Completing the action)	23	More Story Strips (Parts of a story:
A Busy Classroom (Parts of a sentence:		Retelling a 3-part story)47
Writing the verb)	24	Answer Key 48

# That's Amazing!



A sentence begins with a capital letter.



Help the mouse through the maze by coloring each box with a word that begins with a capital letter.

The	For	That	with	know	but
here	on	When	Have	next	we
as	after	good	Make	there	see
Go	Look	Are	Could	is	why
This	who	said	in	come	them
Has	Name	Before	Her	Where	The



Read the back of a cereal box. How many capital letters did you find? Write the number next to the cheese.






## Squeak!

Circle the words that show the correct way to begin each sentence.

1.



2.



3.



4.



**5.** 



6.





#### **Counting Sheep**

Write the beginning words correctly to make a sentence.



1.



books before bed.



hug good night.

3.



is soft and cozy.



sleeps with me.

**5.** 



has turned dark.



close.



On another sheet of paper, copy a sentence from your favorite bedtime book. Circle the capital letter at the beginning.

#### **Sweet Dreams!**

Write each beginning word correctly to make a sentence.



my dog

runs in her sleep.



be dreaming.



is chasing a cat.



even barks.



it is funny.



Copyright @ Scholastic Inc.

On another sheet of paper, write a sentence about a dream you remember. Circle the capital letter at the beginning.

# The Night Sky



A telling sentence ends with a period.

period

Add a period to each sentence.

Many things shine in the sky at night\_\_\_\_\_




















- 8. Their light does not twinkle\_\_\_\_
- 9. Shooting stars look like stars that are falling\_\_\_\_\_
- 10. There are many things to see in the night sky\_\_\_\_

## Twinkle, Twinkle Little Star

Rewrite each sentence using periods.

I saw the s	aw a star	
I saw the s	star twinkle	
I saw the s	star twinkle	
It looked I	ike a candle	
It was very	bright	_ <u> </u>
I made a	wish	
		- \$3 - \$3
I hope it c	omes true	
Look for the	brightest star in the sky. Make a wish. On another sheet of	V



#### Hop to It!



A telling sentence begins with a capital letter and ends with a period.

Rewrite each sentence correctly.




1. frogs and toads lay eggs




2. the eggs are in the water



3. tadpoles hatch from the eggs



4. the tadpoles grow legs



5. the tadpoles lose their tails





2. frogs live near water





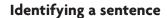
4. frogs have wet skin







On another sheet of paper, write three sentences about a time that you saw a frog or toad. Make sure you use capital letters and periods correctly.



#### **Patriotic Sentences**



A sentence tells a complete idea. It should always make sense.

Color the flag to show:

RED = sentence

WHITE = not a sentence

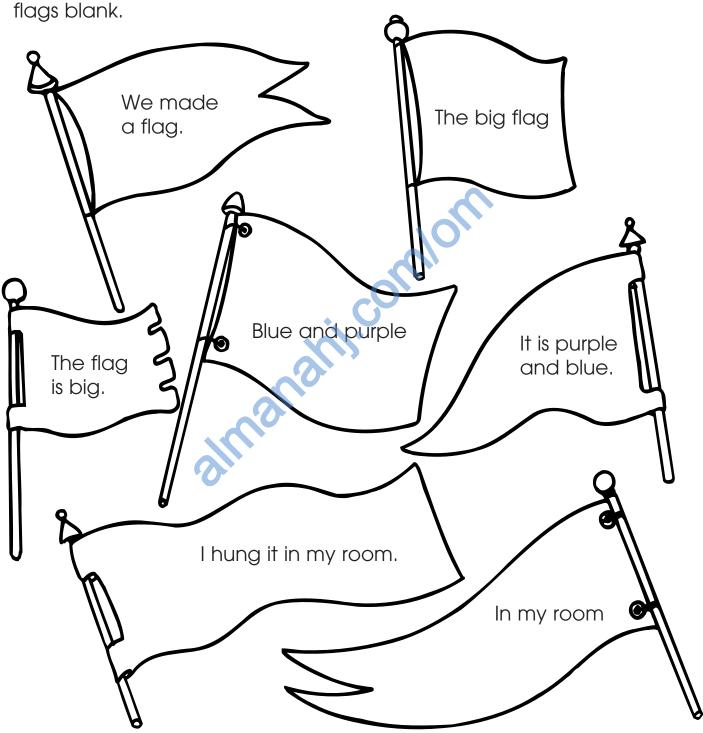
* * * * *	This is a flag.			
* * * * * * * *	The flag			
* * * * * * * * * * * * * * * * * * *	The flag has stars.			
* * * * *	The stars			
* * * * * *	The stars are white.			
* * * *	The stripes			
* * * * *	The stripes are red.			
And white				
The stripes are white.				
Blue part				
The flag has a blue part.				
There are				
There are 50 stars.				



Color the star part of the flag with a blue crayon. Then on another sheet of paper, write a complete sentence about your colorful flag.

## **High-Flying Sentences**

Color each flag that tells a complete thought. Leave the other flags blank





Convright @ Scholastic Inc.

On another sheet of paper, turn this into a sentence: The biggest flag.

#### At the Seashore

Unscramble the words to make a sentence. Write the new sentence below each picture. Finish each picture to match the sentence.



Sequencing a story

#### In the Rain Forest

Unscramble the words to make a sentence. Write the new sentence. Do not forget to put a period at the end.

A hiding jaguar is



blue Some butterflies are



snakes trees Green hang from





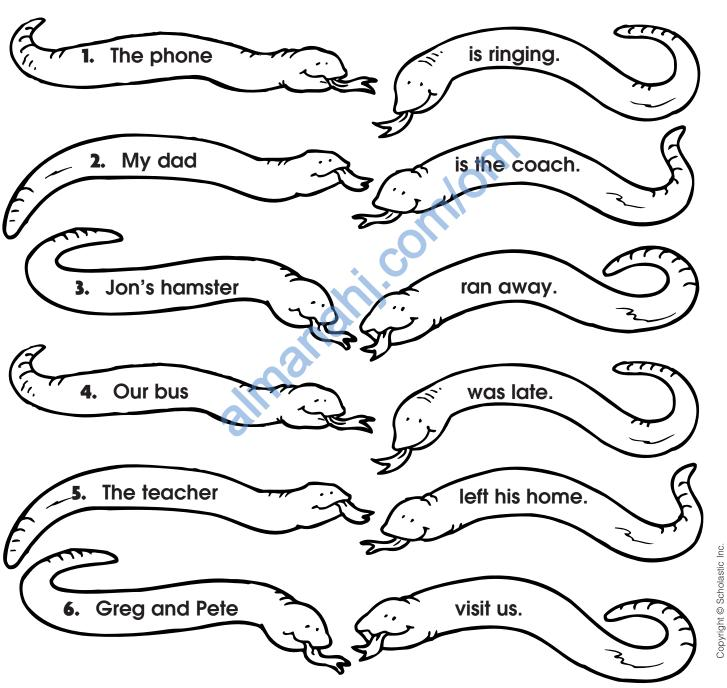
Scramble a sentence for someone at home. Be sure the first word begins with a capital.

#### **Snakes Alive!**



A sentence has a naming part. It tells who or what the sentence is about.

Color the snake that tells the naming part in each sentence below.






On another sheet of paper, write one of the sentences using a different naming part.

## Slithering Sentences

Circle the naming part in each sentence below. Then color the picture to match.



- 1. The blue snake is playing with a friend.
- 2. The yellow snake is climbing a tree.
- 3. The green snake hides under rocks.
- 4. The brown snake is swimming.
- 5. The red snake is hanging on a tree.
- 6. The purple snake sleeps in trees.
- 7. The black snake rests on a rock.
- The orange snake is near an egg.





Look around you. On another sheet of paper, write three people or things that could be the naming part of a sentence.



Parts of a sentence: Naming part

#### Who Is That?



The naming part of a sentence can be a person.

se the pictures to find	naming parts to make each sentence complete
1.	fell on the ice.
2.	won the race.
3.	went inside the dark cave
4.	climbed the hill.
<b>5.</b>	swam across the pool.




Parts of a sentence: Naming part

#### Where Is That?



The naming part of a sentence can be a place or a thing.

Use naming parts to complete each sentence that tells about the map.



1.	_ is near the swings
	_

2.		<u> </u>	is far from the cave.

4.	 has bats inside

5.	is along Tree Lane.



Copyright @ Scholastic Inc.

Find the naming part of three sentences in your favorite book.

Name \_\_\_\_\_




Writing a sentence


## **Family Photos**



The naming part of a sentence can be a person, a place, or a thing.

Use your own naming parts to write a complete sentence about each picture.






Copyright @ Scholastic Inc.



#### Writing a sentence

#### **More Family Photos**

Use your own naming parts to write a complete sentence about each picture.



The state of the s
manny Paris Tallallalla la manny morning
( The state of the

Copyright @ Scholastic Inc.




Look at your family pictures. On another sheet of paper, write a sentence telling about two of them.

#### **No Bones About It!**



A sentence has an action part. It tells what is happening.

Color the bone that tells the action part in each sentence below.





On another sheet of paper, rewrite your favorite sentence.



Parts of a sentence: Completing the action

#### **Mighty Good Sentences**

Choose the ending that tells what each dog is doing. Remember to use periods.











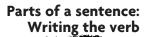




- 1. The white dog
- 2. The gray dog
- 3. The spotted dog \_\_\_\_\_
- 4. The striped dog \_



On another sheet of paper, draw another dog and write a sentence about it.



#### **A Busy Classroom**



The action part of a sentence is called the **verb**.

Complete each sentence with an action verb to tell what is happening in the picture. Remember to use periods.



1.	Mr. Downs	

2.	The fish	

3.	James	

-	<u> </u>	

W	
	On another sheet of paper, write a sentence about your teacher. Circle the action word.



## **Pencil It In**



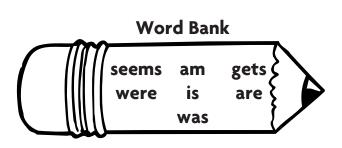
Sometimes the verb does not show action. It still tells what is happening.

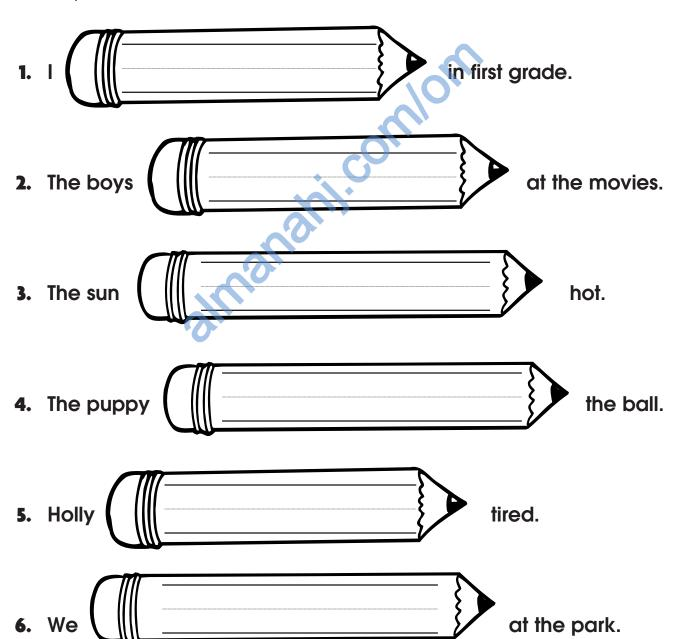
For example: I **know** the answer.





Choose a verb from the Word Bank to complete each sentence.





Name \_\_\_\_\_


Writing sentences

# **Topsy-Turvy!**



A sentence has a verb that tells what is happening.

Write five silly sentences that tell what is happening in the pictures.



1.	
2.	

3.	

4.	


Name				978	Writing sentence
					3

# What Is Going On?

	vviidt	is doiling t	VIII:	
nd you.	Write four sen	tences that	tell what is	nappening.
			<u> </u>	
			O	
		. 601		
	, o			
	20/10			
	W.			




Find five action words in your favorite book. Write them on another sheet of paper.

#### The Caboose



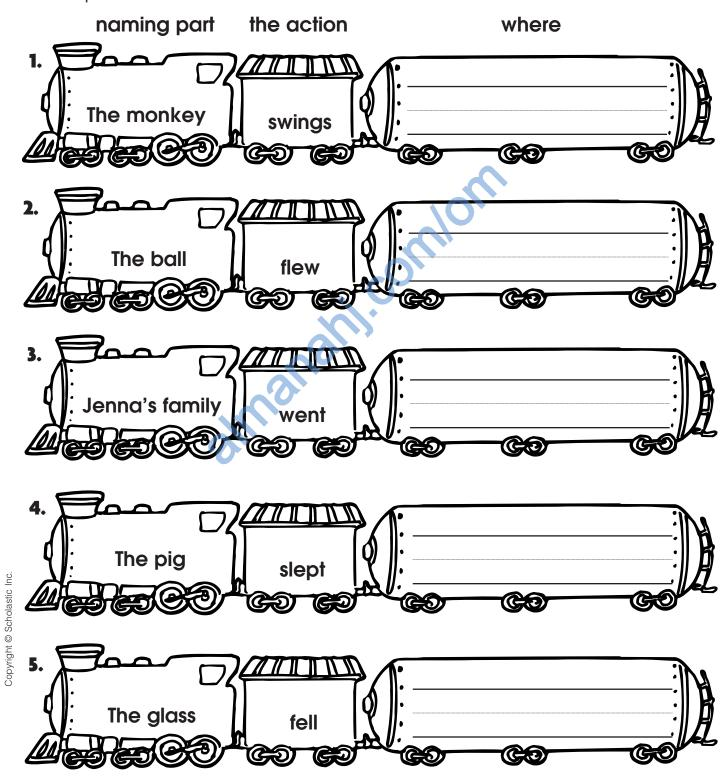
A sentence is more interesting when it tells where the action is happening.

In each caboose, draw a picture to show where each sentence takes place.



#### **Chugging Along**

Write an ending for each sentence that tells where the action takes place.



#### When Was That?



A sentence may also tell when the action takes place.

Circle the part that tells when in each sentence.

1. George Washington lived long ago.

2. The mail carrier was late yesterday.

3. The bear slept in winter.

We are going to the zoo today.

5. The leaves change in the fall.

6. I lost my tooth last night.

7. It rained all day.

8. The party starts at noon.

9. We got home yesterday.

10. We ate turkey on Thanksgiving Day.

11. The kitten was playing this morning.

**12.** Tomorrow I am going to my grandmother's house.



On another sheet of paper, make a time line of your life. Use it to write two sentences that tell when.

Name	او	78	Completing a sentence
		1	

#### My Busy Day



Part of a sentence may tell when the action happened.

Write the beginning part of each sentence to tell about your day. Draw a picture to match each sentence.

this morning.
this afternoon.
tonight.



On another sheet of paper, write four sentences and draw four pictures to tell about your best day ever.

# **Silly Sentences**



A sentence may have three parts: a naming part, an action, and a part that tells where or when.

Complete each missing part to make silly sentences.



the naming part

the action

where or when

1. The monkey on his head.

2. My dad is hopping

flipped in the forest.

4. The ball bounced

5. My shoes at the pool.

6. The snake twisted

7. The bubbles filled



On another sheet of paper, write a new sentence by scrambling three parts listed above. For example, use the naming part from #1, the action part from #2, and where or when from #3. Draw a picture of your sentence.



#### **Sweet Sentences**

Use choices from each part to make three "sweet" sentences

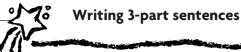
Use choices fro	om each part	to make three	sweet sente	nces.
	naming part I She He	action ate doughnuts ate candy chewed gum	where or when at the bakery at the party at the circus	



Copyright @ Scholastic Inc.


On another sheet of paper, name the three parts of this sentence: The doughnut shop closed at noon.

Name \_\_\_\_\_



#### **Home Sweet Home**

Write three sentences about the picture. For example: The dog is sleeping outside.



1.	

2.

3.

### **The Construction Crew**

Write three sentences about the picture. Include three parts in each sentence.



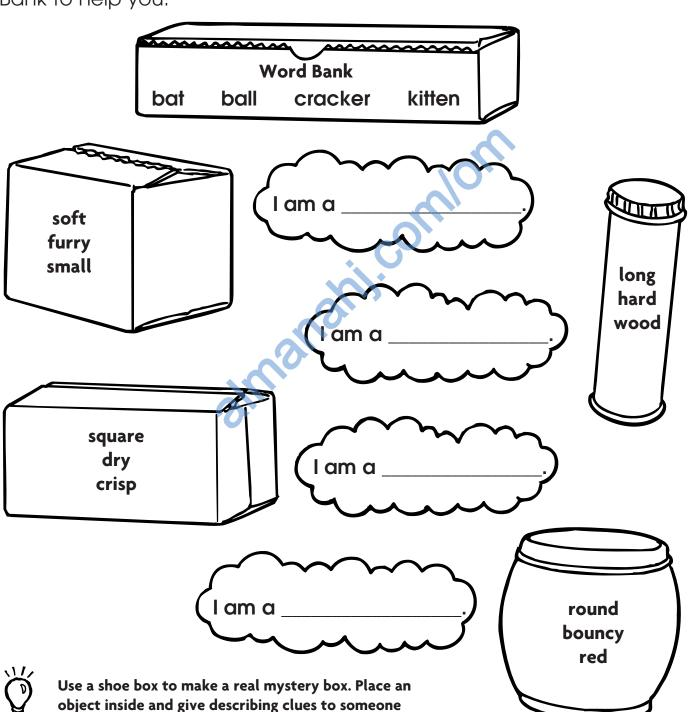
1.	
	20

# **Mystery Boxes**



Describing words help you imagine how something looks, feels, smells, sounds, or tastes.

Read the describing words to guess the mystery object. Use the Word Bank to help you.



at home. Can he or she guess what's in the box?

Adding adjectives

### **Sensational Words**


Choose words from the Word Bank to describe each picture.



It tastes \_\_\_\_\_\_.

It looks \_\_\_\_\_\_.

It feels \_\_\_\_\_



It feels \_\_\_\_\_

It tastes \_\_\_\_\_

It sounds 2

Word Bank bumpy

crunchy

furry gray

red salty

smooth

squeaky

sweet



It sounds \_\_\_\_\_\_.

It feels \_\_\_\_\_\_.





Find two objects outside. On another sheet of paper, write two adjectives to describe each object.

# **Pretty Packages**



The describing words in a sentence help the reader paint a picture in his or her mind.

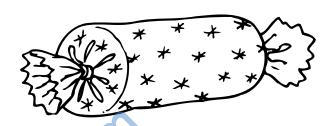
Write three words to describe each gift. Then color them to match.



\_\_\_\_\_ (color)

\_\_\_\_ (color)

\_\_\_\_\_(pattern)



(color)

(color)

\_\_\_\_\_(pattern)



\_\_\_\_\_ (color)

\_\_\_\_ (color)

\_\_\_\_\_ (pattern)



\_\_\_\_\_(color)

\_\_\_\_(color)

\_\_\_\_\_(pattern)



Describe a "mystery object" to a friend. Can he or she guess what you are describing?

### What's Inside?

Use the describing words from page 38 to write a sentence about each package. For example: I found a swimsuit in the **yellow square** box.

1 I found	in the
~	package.
* * * * * * * * * * * * * * * * * * *	
2. I found	in the
	in the
	package.
3. I found	in the
- A	package.
4. I found	
	in the
	package.

Name			

Writing adjectives

## A Walk in the Park

1	-	=	٨	•
	_		V	Í

Describing words make a sentence more interesting.

Write describing	words to	finish each	sentence.
------------------	----------	-------------	-----------

1.	A	duck is
	swimming in the	pond.
2.	A	man is walking
	his	dog.
3.	A	girl is
	flying a	kite.
4.	A	
	on a	




On another sheet of paper, draw a picture of your favorite animal at the zoo. Then write two words to describe this animal.

### **Around Town**

Write a sentence for each picture. Use the describing word in the sentence.













Name \_\_\_\_\_


Completing a sequenced story


# **Keep It in Order**

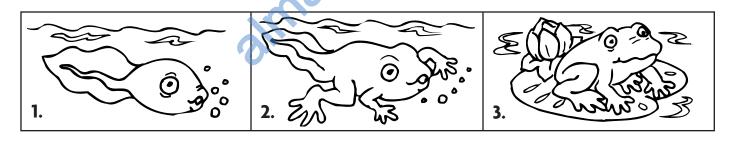


Sentences can be written in order to tell a story.

Finish each story by writing sentences about the last pictures.







2.	First,	there is a tadpole.
	Next,	
	Last,	

Name \_\_\_\_\_




Writing sequenced directions


### What's Next?



Sentences can be written in order to give directions.

Finish each set of directions by writing sentences about the last pictures.








1. First, mix all the inchedients.

Next,

Last,







2. First,

put your dog in the tub.

Next,

Last,

### **Which Title Fits?**




The name of a story is called the **title**. It matches with the story. Most of the words in a title begin with capital letters.

Match each title with its story. Write the title above the picture.


A Big Beak
My Space Friend

The Big Win
A Knight's Tale


(title)




(title)



(title)



(title)



# **A Terrific Title**

Fill in the missing words to make your own story. Then write a title that fits with your story. Draw a picture about your story in the box.

(title)	
One	day
	took his pe
	for a walk. First
they went to the	
Then they walked to	
house. Finally, they went home to	)
	It was o
	day

Name \_\_\_\_\_



Parts of a story: Writing the beginning, middle, and end

# **Story Strips**





A story has a beginning, middle, and end.

Write a sentence to tell about each part of the story. Remember to give the story a title.

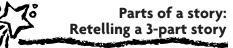
### **Beginning**







Name	•
Nullie -	
	4



## **More Story Strips**



A story has a beginning, middle, and end.

Think of a story you know well. Write about the beginning, middle, and end parts. Draw pictures to match. Be sure to give your story a title.

	(title)	
Beginning		
Middle		
	almanalis	
End		



Copyright @ Scholastic Inc.

Fold a sheet of paper two times to make a storybook. Write a story and draw pictures to match. Do not forget to write a title for your story.



#### Page 4

The	For	That	with	know	but
here	on	When	Have	next	we
as	after	good	Make	there	see
Go	Look	Are	Could	is	why
This	who	said	in	come	them
Has	Name	Before	Her	Where	The

#### Page 5

- 1. The mouse; 2. He finds;
- 3. He eats; 4. Then he;
- 5. Oh no!; 6. The mouse

#### Page 6

- 1. We read; 2. Then we;
- 3. My bed; 4. My cat;
- 5. The sky; 6. My eyes

#### Page 7

- 1. My dog; 2. She must;
- 3. Maybe she;
- 4. Sometimes she; 5. I think

#### Page 8

Check that the child has added a period to the end of each sentence.

#### Page 9

Check that the child has added a period to the end of each sentence.

#### Page 10

- 1. Frogs and toads lay eggs. 2. The eggs are in the water. 3. Tadpoles hatch from the eggs.
- 4. The tadpoles grow legs.5. The tadpoles lose their tails.

#### Page 11

1. Tadpoles become frogs or toads. 2. Frogs live near water. 3. Toads live under bushes. 4. Frogs have wet skin. 5. Toads have bumpy skin.

#### Page 12

The following sentences should be colored red:
This is a flag., The flag has stars., The stars are white., The stripes are red., The stripes are white., The flag has a blue part., There are 50 stars.;
The rest are not sentences and should be colored white.

Page 13



#### Page 14

Five boats are sailing.; We have four buckets.

#### Page 15

A jaguar is hiding.; Some butterflies are blue.; Frogs jump in the water.; Green snakes hang from trees.; The trees grow very tall.

#### Page 16

The snakes on the left side of the page should have been colored.

#### Page 17

- 1. The blue snake;
- 2. The yellow snake;
- 3. The green snake;
- 4. The brown snake:
- 5. The red snake; 6. The purple snake; 7. The black snake; 8. The orange snake

#### Page 18

Sentences will vary.

#### Page 19

Sentences will vary.

#### Page 20

Sentences will vary.

#### Page 21

Sentences will vary.

#### Page 22

The bones on the right side of the page should have been colored.

#### Page 23

is jumping.;
 is barking.;
 is eating.;
 is sleeping.

#### Page 24

Sentences will vary.

#### Page 25

Answers will vary.

#### Page 26

Sentences will vary.

#### Page 27

Sentences will vary.

#### Page 28

Pictures will vary.

#### Page 29

Answers will vary.

#### Page 30

1. long ago; 2. yesterday; 3. in winter; 4. today; 5. in the fall; 6. last night; 7. all day; 8. at noon; 9. yesterday; 10. on Thanksgiving Day; 11. this morning; 12. Tomorrow

#### Page 31

Sentences will vary.

#### Page 32

Answers will vary.

#### Page 33

Sentences will vary.

#### Page 34

Sentences will vary.

#### Page 35

Sentences will vary.

#### Page 36

kitten, bat, cracker, ball

#### Page 37

sweet, red, smooth; bumpy, salty, crunchy; small, squeaky, furry

#### Page 38

Adjectives will vary.

#### Page 39

Sentences will vary.

#### Page 40

Sentences will vary.

#### Page 41

Sentences will vary.

#### Page 42

Sentences will vary.

#### Page 43

Sentences will vary.

#### Page 44

My Space Friend; A Big Beak; The Big Win; A Knight's Tale

#### Page 45

Stories will vary.

#### Page 46

Sentences will vary.

#### Page 47

Sentences and pictures will vary.