تم تحميل هذا الملف من موقع المناهج العُمانية



www.alManahj.com/om

*للحصول على أوراق عمل لجميع الصفوف وجميع المواد اضغط هنا

https://almanahj.com/om

* للحصول على أوراق عمل لجميع مواد الصف الخامس اضغط هنا

https://almanahj.com/om/5

* للحصول على جميع أوراق الصف الخامس في مادة لغة انجليزية ولجميع الفصول, اضغط هنا

https://almanahj.com/om/5english

* للحصول على أوراق عمل لجميع مواد الصف الخامس في مادة لغة انجليزية الخاصة بـ الفصل الأول اضغط هنا

https://almanahj.com/om/5english1

* لتحميل كتب جميع المواد في جميع الفصول للـ الصف الخامس اضغط هنا

https://almanahj.com/om/grade5

للتحدث إلى بوت على تلغرام: اضغط هنا

https://t.me/omcourse_bot

Date	Grade	Theme	Unit	Lesson / Activities			
	5	Welcome back to English	1	1			
Learning Outcomes: Pupils will	Learning Outcomes: Pupils will be able to: 1. carry out common oral classroom instructions.						
2. identify and name classroom objects							
	3. read descriptions and match them with pictures.						
	4. listen to and join in with an alphabet song.						
Potential Challenges:							
Strategies		Materials	Time	Assessment & Evaluation			
Marm Hay What is the date to	oday2			(Area & Tool)			
Warm-Up: What is the date to	ouayr	A classroom noster	Γ m	Chilly Listoning 9			
Task 1: My classroom poster		A classroom poster	5 m	Skill: Listening &			
Step 1: T. asks : What is it?		CB Pp.2 and 3		speaking			
Step 2: What can we see in the		SB P.	10				
Step 3: What does the word "i	noun" mean?	Listening Transcript 1.1					
Step 4: TPR activity: Hold up y	our pencil.		10				
Touch yo	ur nose with a ruleretc						
Task 2 : CB P.2 Activity 1 10	minutes		10				
Step 1: Do you recognize any o	of these characters?						
Step 2: Activity 1 CB P.2: Ps lis	ten to Ts 1.1, look at the pictures and						
identify the characters being of	described.						
Step 3 Playing a game: Hello, r	my name's Essam. What's your name?						
Task 3: CB P.2 Activity 2	10 minutes						

* A pupil reads the rubric aloud and another one explains what to do		
* Pupils match the descriptions to the pictures individually.		
Task 4: 5m		
Step 1: CB P.3 Activity 1		
Pupils read the "Alphabet Song" and teacher elicits the words		
Step 2: Pupils listen to "The Alphabet Song" Transcript 1.1		

Homework (if applicable): Start to copy the new words in your VOCABULARY section in your exercise books

Comments/ Reminder: How to make a portfolio

Date	Grade	Theme	Unit	Lesson / Activities		
	5	Welcome back to English	1	2		
Learning Outo	comes:Pupils will be able to: 1. talk about	what different characters like	doing.			
2. ask other students questions about what they like and don't like doing.						
3. express oral and written information about own likes and dislikes.						
4. differentiate between capital and small letters and practise letter formation.						
Potential Cha	llenges:					
Strategies		Materials	Time	Assessment & Evaluation		
				(Area & Tool)		
Warm-Up: CB	P.2 Activity 2 . Pupils answer these					
questions: 1.	What does Siham like doing?		10			
2.	What does Robby the Robot like doing?	CB Pp.2 & 3				
3.	What does Biff like doing?	SB P. 3	10			
4. V	Vhat does Sami like doing?					

5. What does Toshi like doing?	10
assk 1	
tep 1: T. asks : What do you like doing?	10
What don't you like doing?	
tep 2: A student asks a partner the same questions	
tep 3: Students write complete sentences about	
hemselves	
ask 2: CB P.3	
tep 1:Pupils look at the frieze and T. asks: What can	
ou see?)
tep 2: T. checks understanding	
tep 3: SB P.3 Pupils look at the frieze and T. asks: Are	
hese small letters or capital letters?	
T. checks that pupils remember the letters	
Task 3: SB P.2 Activity 1	
cupils use a pencil to copy over the capital and small	
etters	
Task 4: T. shows that portfolios are used to store the	
oupils' works and how it can be organized into sections:	
stening, vocabulary, grammar, reading, writing and	
Irawing.	

Homowork (if s	annlicable): * Start making	T your own portfolio		
	applicable): * Start making	g your own portions.		
Comments/ Re	eminder:			
		Lesson Plan		
	Grade	Theme	Unit	Lesson / Activities
	5	Welcome back to English	1	3

Date	Grade	Theme	Unit	Lesson / Activities				
	5	Welcome back to English	1	3				
Learning Outcomes: Pupils will	Learning Outcomes: Pupils will be able to 1.put letters in alphabetical order.							
2. practise letter formation.								
3. join up letters when writing.								
4. put words in alphabetica	4. put words in alphabetical order.							
Potential Challenges:	Potential Challenges:							
Strategies	•0	Materials	Time	Assessment & Evaluation				
				(Area & Tool)				
Warm-Up: CB P.3 : Pupils read	the alphabet song using							
alternative words								

Task 1:SB P.3 Activity 1	CB Pp.3	10 m.
Step 1:* What sport are Biff and Soot playing?	SB Pp. 3& 4	
* What are they hitting?		10
* How many tennis balls are there?		
Step 2: Pupils read the rubric, find and write the missing letters		10
Task 2: SB P.3 Activity 2		
Step 1 : Pupils find and write the small letters in order		10
Task 3: SB P.4 Activity 1		
Step 1:Pupils read and answer the questions 1:5.		
Step 2: SB P.4 Activity 2 . TB P.7	-0	
Task 4: SB P.4 Activity 3		
Step 1: Pupils write the words in the box in alphabetical order		
Homework (if applicable): Write a list of words beginning with the	e letter "p".	

Comments/ Reminder:

Lesson Plan

Date	Grade		Theme	Unit	Lesson / Activities		
	5	70	Welcome back to English	1	4		
Learning Outcomes: Pupils will be able to: 1 arrange words in alphabetical order. 2. follow simple oral classroom instructions.							
4. read and understand the rubric of simple instructions.							
	_	111	.4	4-			

- - 5. write simple instructions about classroom objects.

Strategies	Materials	Time	Assessment & Evaluation (Area & Tool)
Warm-Up: Write a list of words beginning with "p". [pencil,			
pizza, purple, paper, penguin, potato, parrot]		10	Skill: Reading
Task 1: My classroom poster	CB Pp.4& 5		Name of student:
Step 1: T. asks pupils to point to different things on the poster.	SB P.	10	Act.2 CB P.4
(e.g) Point to a computer , a penciletc.			
Step 2:CB P.4 Activity 2		10	
Pupils read and act the instructions. Then they match them			
with the pictures.	_O	10	
Task 2: CB P.5 Activity 1	. 6		
Step 1: T.asks a volunteer to read the rubric and explains what	*		
to do.			
Pupils match each picture to the appropriate instruction and			
write the number of the picture in the right box			
Task 3: CB P.5 Activity 2			
Step 1: A pupil read the instruction and draw a picture in the			
six-sided figure to illustrate <u>Look and listen</u>			
Step 2: Pupils look at Activity 3 and T. elicits the right answer.			
Homework (if applicable): Complete these sentences: * Find a	Point to th	ne	
Comments/ Reminder:			

Date Grade Theme Unit Lesson / Activities

Step 2: A volunteer reads the rubric and t. checks if

5	Welcome back to English	1	5
Learning Outcomes: Pupils will be able to: 1. spell words u		heck metho	d.
2. identify and read titles of books and stories.			
3. predict from pictures what a story is going to be about.			
4. read a story and answer questions about it.			
Potential Challenges:			
Strategies	Materials	Time	Assessment &
			Evaluation
			(Area & Tool)
Warm-Up: Pupils read the sentences they prepared at			
home . [Find a/ Point to the]		10	Skills:
Task 1:	CB Pp.6		*Reading & speaking
Step 1:Pupils memorise the meaning of the verbs (<i>listen</i>)	SB P.	10	* Listening and reading
, read , look and write) through mimingetc			
Step 2: CB P.5 . How to spell some new words (e.g) read.		10	
Task 2: Step 1 T. asks: What is the title of your book?			
What stories do you know in English?		10	
Task 3: CB P.6			
Step 1: Who is the story about?			
What is the title of the story?			
Where are Biff and his friend Salim?			
What are they playing?			
What fruit is growing on the tree?			
What fruit is growing on the tree?			

pupils understand the meaning of these questions

- 1. Who swam in the sea?
- 2. What did Salim eat?
- 3. Who was stuck up a tree?
- 4. What does Biff want to be?

Step 3: Pupils find the answers while reading.

Step 4: Pupils listen to the CD "Transcript 1.2) and read silently

Homework (if applicable): Learn how to spell the words (<u>listen, read, look and write</u>) through Look, cover, write and check.

Comments/ Reminder:

Lesson Plan

Date	Grade		Theme	Unit	Lesson / Activities
	5		Welcome back to English	1	6

<u>Learning Outcomes:</u> 1- Pupils will be able to: 1. differentiate between different forms of the same verb (present, past)

2. read a story in groups.

3. match pictures to descriptions.

4. listen to	a recording to check a	matching activit	y
Potential Challenges:			
Strategies	Materials	Time	Assessment &
			Evaluation
			(Area & Tool)
Warm-Up: T. checks the spelling of the words: <i>listen</i> ,			Skills:
<u>read , look and write</u>		10	* Reading and listening
Task 1:	CB Pp.6		
Step 1:T. mimes some actions and asks the pupils: What	SB P.5	10	
am I doing?	~O'		
Step 2:Pupils in pairs mime some actions and ask each	. 0	10	
other the same question			
Task 2: CB P.6		10	
Step 1: What is the title of the story?			
Step 2: All pupils participate in reading the story.			
Task 3: SB P.5			
Step 1: A pupil reads the rubric and another explains the activity			
Step 2: Pupils complete the activity individually. Then			
they listen to check their answers			
Step 3:* Are the actions in the sentences in the present			
or in the past?			
* what is the present form of : swam, sat, fell, saw,			
climbed, picked, woke, was stuck, ran, telephoned and			

rescued				
Homework (if	applicable): Read the story of Biff and th	e Coconut Tree to your family	members	
Comments/ Ro	eminder:			
		Lesson Plan		
Date	Grade	Theme	Unit	Lesson / Activities
	5	Welcome back to English	1	7
Learning Outc	omes:Pupils will be able to: 1.	listen to and join in with a cha	nt.	
	2	listen to descriptions and mat	ch picture	S.
	ns in the simple past about holiday activit			
	nal information about own holiday activity	es,		
Potential Chal	<u>lenges:</u>			
Strategies		Materials	Time	Assessment &
				Evaluation
				(Area & Tool)
Warm-Up: Pu	pils listen to "The Alphabet Chant" and			
join in with th	e letters and the actions.		10	Skills:
Task 1: CB P.6		CB Pp. 6 & 7		* Listening and
Step 1:T. asks:	: 1. What is the title of the story?	SB P. 6	10	matching
	2. What did Biff do in the holidays?			* Reading and acting

3. What did you do in the holidays?		10	* Reading and matching
Step 2:CB P.7: T. asks : What can you see in each			
picture? (Ss may remember : funfair, fishing boat,		10	
computer and pyramids)			
Step 3: A pupil reads the rubric and another explains the			
activity. Then they listen and match each child's	10		
description of their holiday to the appropriate picture.			
Transcript 1.5			
Task 2 CB P.7 Activity 2			
Step 1:Pupils listen to the dialogue and do it in pairs.			
Task 3: SB P.6 Activity 1:	. 6		
Step 1:T. asks: What can you see in each picture? (Ss			
may remember: funfair, beach, coconuts, camels, sea			
shells, volleyball, snow and mountain)			
Step 2: Pupils read the descriptions and match them to			
the pictures			
Homework (if applicable): Copy these words to learn their	anallinaa, sisikad ssast salas		

Homework (if applicable): Copy these words to learn their spellings: visited, went, played, swam, climbed, stayed, flew, saw, had, liked

Comments/ Reminder:

Date	Grade	Theme	Unit	Lesson / Activities
	5	Welcome back to Eng	glish 1	8
Learning Outco	omes:Pupils will be able to:	1. give short answers to questions	s [Yes, he did. N	No, he didn't].
		2. identify past tenses of verbs		
		3. differentiate between regular	and irregular ver	rbs.
	4. recognise verbs in	their past and present forms.		
Potential Chall	lenges:			
Strategies		Materials	Time	Assessment &
		• •		Evaluation
				(Area & Tool)
Warm-Up: SB	P.6 Activity 1			
1. Who visited	the funfair in Dubai?	TB Pp.17 , 18 & 171	10	Skills:
2. Who liked the	he rain in Salalah?	CB Pp.		* Reading and writing
3. Who played	l beach volleyball with her siste <mark>r?</mark>	SB Pp.6& 7	10	* Reading and
4. Who saw lo	ts of camels and coconut trees?			answering questions
5. Who climbe	ed a mountain with his Dad?	•	10	
6. Who ate lot	s of candy floss?			
Task 1: SB P.6	Activity 2 TB P.17		10	
Task 2: SB P.7	Activity 1			
Step 1:Pupils r	read the word (LANGUAGE) on Ro	obby's		
chest and the	words (The Past) on the strip con	ning out		

of his head

Step 2: Pupils read the eleven verbs and find their past form on p.6. Then they draw a circle around the regular verbs and a line under the irregular verbs.


Step 3: Pupils write the present and past forms of the verbs in their exercise books

Task 3: Step 1: T. explains the meaning of regular and irregular verbs giving examples

Step 2: SB P.7 Activity 2: Pupils read and answer the questions and T. points out that the helping verb "do" is used in present and "did" is used in the past An optional activity: A matching game . TB P.171 Pupils match the past verbs with their present

Homework (if applicable):CB Pp.6&7 – SB Pp.6 & 7: Choose ten verbs and write them in present and past.

Comments/ Reminder:



Date	Grade	Theme	Unit	Lesson / Activities
	5	Welcome back to English	1	9

<u>Learning Outcomes:</u>Pupils will be able to:

- 1. sort verbs into regular and irregular, past and present.
- 2. match questions and answers.
- 3. understand the use of capital letters and full stops.
- 4. recognise whether sentences make sense.

Potential Challenges:			
Strategies	Materials	Time	Assessment & Evaluation
			(Area & Tool)
Warm-Up: Sort these verbs into regular and irregular			
giving the past form of each one: like go climb take.	TB Pp.19, 20 & 21	10	
Task 1: Activity 3 SB P.7	CB Pp.		
Step 1:Ps read the questions 1:5 and match them with	SB P. 7& 8	10	
the correct answer a : e			
Task 2: SB P.8 "The sentences in English"		10	
Step 1:Activity 1 SB P.8. Pupils look at the picture and			

answer these questions

- 1. What can you see? 2. How many kites are there? Step
- 2: Pupils discuss the three sentences with the teacher.

Step 3: T. writes some sentences on the board and Ps circle the "capital letters", & "full stop"

Task 3: Activity 2 SB P.8

Step 1: T. asks: What can you see in the pictures?

Step 2:Pupils complete the sentences using the correct

word.

Homework (if applicable): * Punctuate the following sentences: 1. i like rain

2. ahmed had a holiday in dubai 3. he

10

plated lots of photos

Comments/ Reminder:

Lesson Plan

Date	Grade	Theme	Unit	Lesson / Activities
	5	Welcome back to English	1	10

<u>Learning Outcomes:</u> Pupils will be able to:

1. categorise regular and irregular verbs.

- 2. understand and use capital letters.
- 3. add capital letters and full stops to sentences.
- 4. understand and follow stages in the writing process

Potential Challenges:			
Strategies	Materials	Time	Assessment & Evaluation (Area & Tool)
Warm-Up: * Sort these verbs into regular and irregular giving the past form of each one: like go climb take. * Homework check	TB Pp.21, 22, 23 & 170 CB Pp.	10	
ask 1: Activity 3 SB P.9	SB P. 9	10	
Step 1:What are these ? Step 2:Pupils read the sentences and T. discusses the $ extbf{}$		10	
idea of using capital letters with them. Task 2: Activity 4 SB P.9 Step 1: Pupils write the sentences 1:6 correctly.		10	
Task 3: Photocopiable pages (P.170) Step 1: T. explains how to write a paragraph through the Writing Route			

Homework (if applicable): Write a short paragraph about your holiday.					
Comments/ Reminder:					

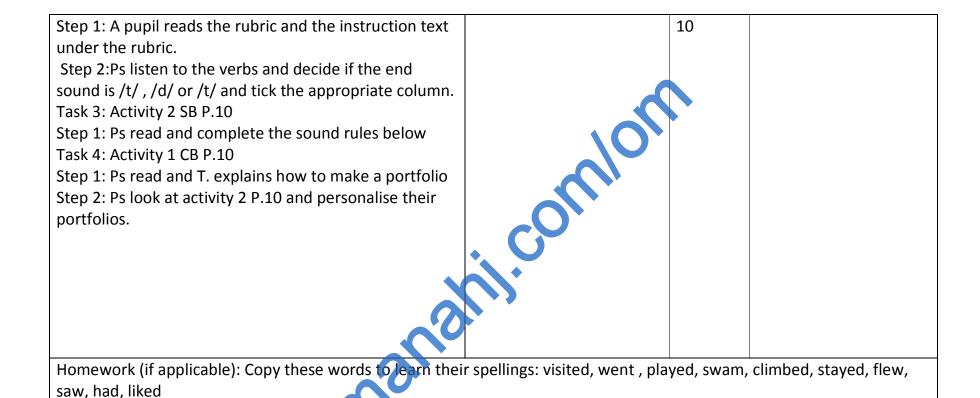
Date	Grade	Theme				Unit	Lesson / Activities
	5	Welcome back to	En	glisł	1	1	11

<u>Learning Outcomes:</u> Pupils will be able to:

- 1. differentiate between /t/ , /d/ and /id/ sounds in past tense verb endings.
- 2. identify the above sounds from a recording and fill in a chart.
- 3. complete rules about sounds and past tense verb endings.
- 4. make a portfolio.

1 oterriar enamenges			
Strategies	Materials	Time	Assessment & Evaluation (Area & Tool)
Warm-Up: * Sort these verbs into regular and irregular giving the past form of each one: like visit climb . Task 1: Photocopiable pages TB P.171 Step 1:T. helps Ps pronounce the past form of these verbs : like climb visit walk play want Step 2:Pupils sort the ed sound into /t/ /d/ /ld/ . Task 2 : Activity 1 SB P.10	CB Pp. SB P.	10 10 10	

Comments/ Reminder:



Date	Grade	Theme	Unit	Lesson / Activities				
	5	Welcome back to English	1	12				
Learning Outcomes: Pu	Learning Outcomes: Pupils will be able to:							

- 1. make dice
- 2. play a game to practise following instructions.
- 3 . put words in alphabetical order.
- 4. make a dictionary page.

Potential Challenges:			
Strategies	Materials	Time	Assessment & Evaluation (Area & Tool)
Warm-Up: *T. helps Ps to make their own dice Task 1: CB Pp.73 & 75 Step 1: Ps cut the dotted lines and fold the solid lines to	CR Pp.	10	
make their own dice Step 2:Ps take out the objects named on dice A & T.	SB.P.	10	
explains the game. Ps follow the instructions to play the game correctly.		10	
Task 2 : Activity 1 CB P.11 Step 1: A pupil reads the rubric and the text under the		10	
rubric.			
Step 2:T. asks : What is Maha doing? T. encourags the pupils to know how to organise			
words alphabetically. Task 3: Activity 2 CB P.11			
Step 1: Ps look at the pictures and write the words in			

alphabetical order.	
Homework (if applicable): Activity 3 CB P.11: Make a dict	inary page for any letter you like (e.g) [Words beginning with K]

Date	Grade	Theme	Unit	Lesson / Activities
	5	Welcome back to English	1	13

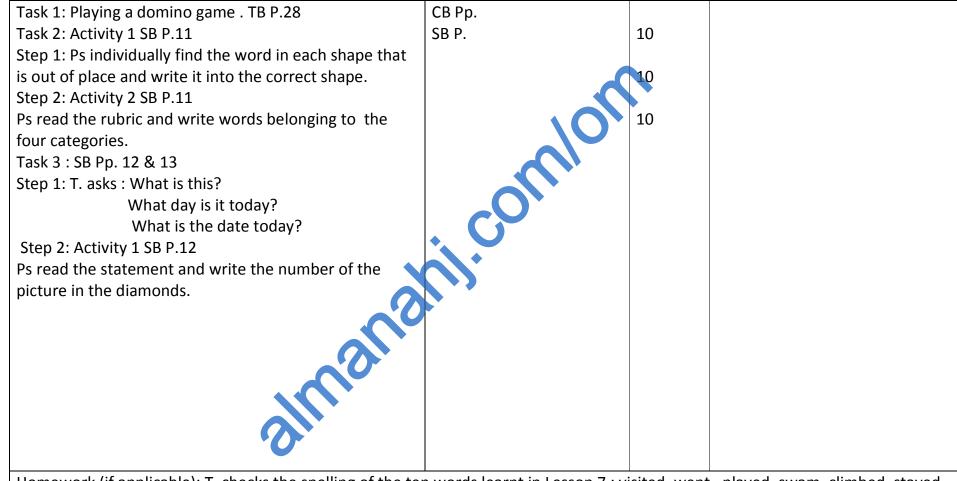
<u>Learning Outcomes:</u> Pupils will be able to:

1. play a matching game.

Comments/ Reminder:

- identify nouns which are out of place in a group.
 organise vocabulary into topics
- 3. organise vocabulary into topics.
- 4. carry out a self-evaluation task.

r oteritian emanemacen				
Strategies		Materials	Time	Assessment & Evaluation
				(Area & Tool)
Warm-Up: *Ps read th	ne words they collected in their			
portfolio.			10	



Homework (if applicable): T. checks the spelling of the ten words learnt in Lesson 7: visited, went, played, swam, climbed, stayed, flew, saw, had, liked

Comments/ Reminder:

Lesson Plan

Date	Grade	Theme	Unit	Lesson / Activities
	5	Welcome back to English	1	14

<u>Learning Outcomes:</u> Pupils will be able to:

- 1. play a matching game.
- 2. carry out a spelling test.
- 3. understand the rules of dominoes.
- 4. play a group game of dominoes.

Strategies	Materials	Time	Assessment & Evaluation
Warm-Up: * Task 1: Playing a domino game . TB P 28 Task 2: Activity 2 SB P.12	TB Pp. 31 & 32	10	(Area & Tool)
Step 1: Ps write the new words they learned to spell Task 3: How do you play the dominoes game?	SB P. 12	10	
		10	
		10	

Homework (if applicable):	
Comments/ Reminder:	

	,	Lesson / Activities	Unit	Theme	Date Grade
5 Welcome back to English 1 15		15	1	Welcome back to English	5

<u>Learning Outcomes:</u> Pupils will be able to: 1.state the things learned in the unit.

- 2. evaluate the activities in the unit.
- 3. evaluate their ability to work with others and individually.
- 4. complete a learning record.

Strategies	Materials	Time	Assessment & Evaluation
Strategies		7.1116	(Area & Tool)
Warm-Up: Homework check: Ps show the list of words	s C		
they collected in Lesson 12 to their partners.	TB Pp.32 & 33	10	
Task 1 : Activity 3 SB P.13	SB P. 13		
Step 1: Ps write some things they have learned about		10	
the topic of unit 1.			
Step 2: Ps write some things they would like to learn		10	
about the topic of unit 1.			
Task 2: Activity 4 SB P.13		10	
Step 1: Ps write the activities they liked and the			
activities they didn't like			

Task 3: Activity 5 SB P.13 Step 1: Ps colour the appropriate medal to show honestly how well they worked with others in the unit. Step 2: Activity 6 SB P.13 TB P.33 Task 4: Ps play the domino game Homework (if applicable):

Comments/ Reminder: